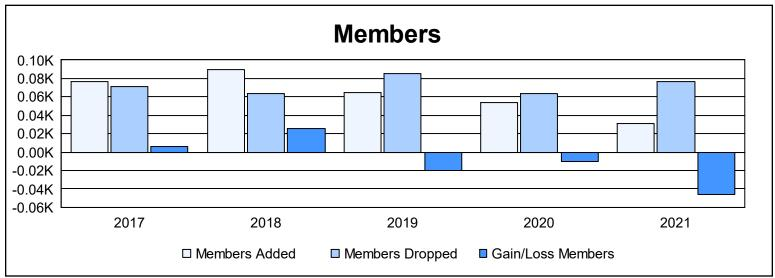
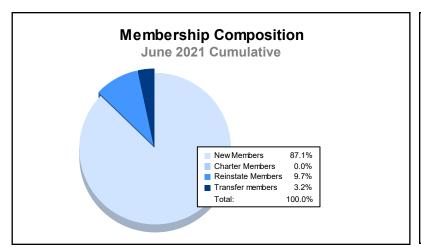
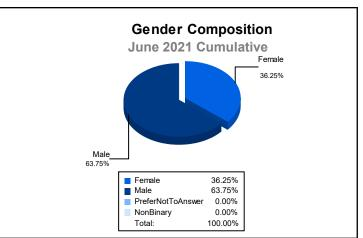
District U 3 As of June 2021 Cumulative

Year	New Clubs	Dropped Clubs	Gain/ Loss Clubs	New Members	Charter Members	Reinstate Members	Transfer Members	Total Member Added	Total Members Dropped	Gain/ Loss Members
2016-2017	0	0	0	70	1	5	1	77	71	6
2017-2018	0	0	0	88	0	1	1	90	64	26
2018-2019	0	0	0	60	1	2	2	65	85	-20
2019-2020	0	0	0	52	0	2	0	54	64	-10
2020-2021	0	0	0	27	0	3	1	31	77	-46
Average	0	0	0	59	0	3	1	63	72	-9









MBR0065 Page 2 of 2 11/15/2021 2:31:31AM